

Pet Bunk Bed

By Charleston Crafted

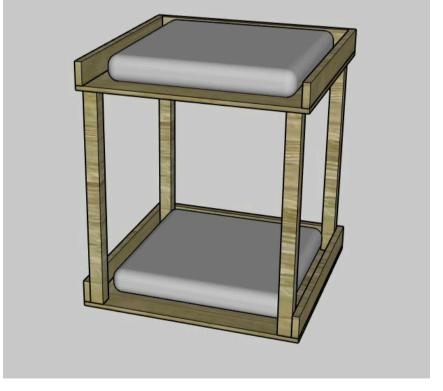
Difficulty

Easy

This dog bed/cat bed/pet bunk bed plan is perfect if you have two pets that need a snuggly place to sleep. This bunk bed is perfect for those who have a dog and cat especially, so your cat can enjoy sleeping up high.









Tools

Kreg Tools





Other Tools

Miter Saw

Table Saw

Drill (cordless)

Sander

Materials

Wood Products

- 1 Plywood , 1/2" Thick , Quarter Sheet
- 1 Board , 2x2 , 96"
- **2** Board , 1x3 , 72"

Hardware & Supplies

36 Kreg Screws

1 Wood Glue

Page 2 of 7



Cut List & Parts

- 4 Legs , 1.5x1.5x24
- 2 Platform Bases , 1/2x24x24
- 6 Sides , 2.5x24x24

Page 3 of 7

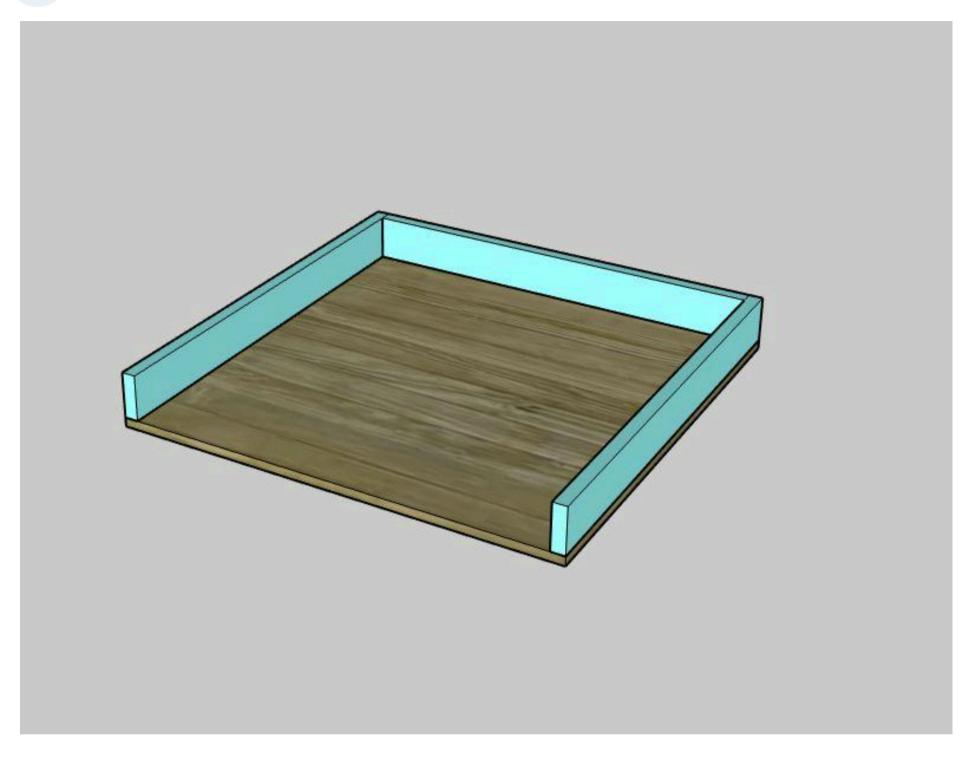


Directions



Build two platforms

Build two platforms for your pets to sleep. Attach side railings to platform bases with Kreg pocket holes.



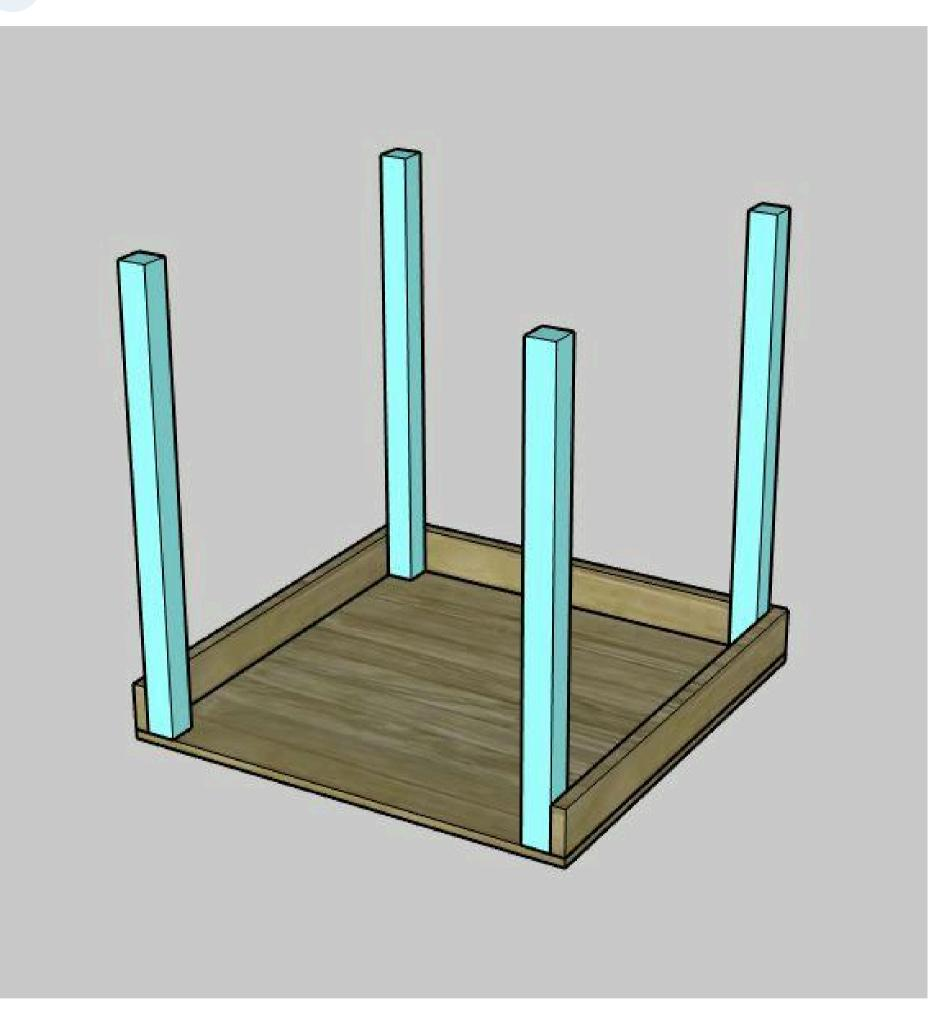
Page 4 of 7



Attach Platforms Together

2

Attached the two platforms together with four legs and pocket holes.



Page 5 of 7



Add Cushions

Add cushions or pet beds for your pets to sleep.



3

Page 6 of 7



Get the FREE PDF plans

4

Get the full FREE PDF plans for the DIY pet bunk bed at https://www.charlestoncrafted.com/diy-pet-bunk-bed/



Page 7 of 7